Qty. Rad. Part No.

HANDBRAKE

REMARKS LEGEND -

Vehicle i.d. (v) numbers:

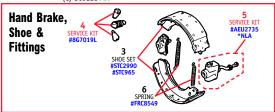
JA = 1988 model year; KA = 1989 model year.

MONEY-SAVING KITS NOTED IN RED TYPE





NTC9400 CABLE, handbrake LT230 transfer box, up to (v) JA351032 NTC6125 CABLE, handbrake B-W transfer box, from (v) KA351033 up to (e) 36D22144A



3	STC2990	SHOE SET, handbrake	1
	STC965	LT230 transfer box, up to (v) JA351032 SHOE SET, handbrake B-W transfer box, from (v) KA351033 up to	1
4	8G7019L	(e) 36D22144A SERVICE KIT, adjuster	1
5	AEU2735	LT230 transfer box, up to (v) JA351032 SERVICE KIT, expander B-W transfer box, from (v) KA351033 up to	*NLA
6	FRC8549	(e) 36D22144A SPRING, shoe return	1

TECH TIP: Optima Battery Upgrades & Accessories



patented Spiralcell technology that lasts up to 3 times longer than conventional flat-plate batteries! The Optima's totally-sealed design will not leak even if it's cracked open. And, it's much more resistant to jarring and vibration com-

mon to off-road driving (a primary killer of conventional liquidfilled batteries). Choose the regular cell with 800 Cold Cranking Amps, or the deep cycle with 750 C.C.A. for winching or other situations that require occasional recharging.

Optima Spiralcell Battery - Yellow - Deep Cycle (9602)

Optima Spiralcell Battery - Red - Regular Cycle (9603)

Description Part No.

BATTERY AND ROTATING ELECTRICS

REMARKS LEGEND -

Engine (e) numbers:

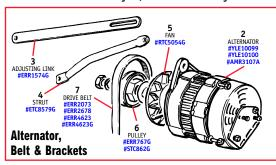
31D = 3.5 liter; 38D = 3.9 liter through 1992;

36D = 3.9 liter from 1993; 40D = 4.2 liter.

Vehicle i.d. (v) numbers:

NA = 1992 model year; PA =1993 model year;

RA = 1994 model year; SA = 1995 model year.



1	9603 9602	BATTERY, Optima, regular cell (red top) BATTERY, Optima, deep cell (yellow top)	1 1
2	YLE10099	ALTERNATOR, 85 amp	1
	YLE10100	(e) 31D, 38D; 36D up to (v) RA647649 ALTERNATOR, 100 amp (e) 40D up to (v) RA647649	1
	AMR3107A	ALTERNATOR, 100 amp, new (e) 36D, 40D from (v) SA647650 on	1
3	ERR1574G	ADJUSTING LINK, alternator	1
4		STRUT, alternator (e) 31D; up to (e) 38D 20386A	1
5	RTC5054G		1
6	ERR767G		1
-		Up to (v) NA models	_
	STC862G	PULLÈY, four groove	1
		From (v) PA models on	
7	ERR2073	DRIVE BELT, alternator, vee type	1
		Up to (v) NA models	
	ERR2073G		*NLA
		Up to (v) NA models	
	ERR2678	DRIVE BELT, alternator, four groove type From (v) PA to RA647649	1
	ERR4623	DRIVE BELT, alternator, polyvee, O.E.	1
		From (v) SA647650 on	
	ERR4623G		1
		From (v) SA647650 on polyvee, genuine	

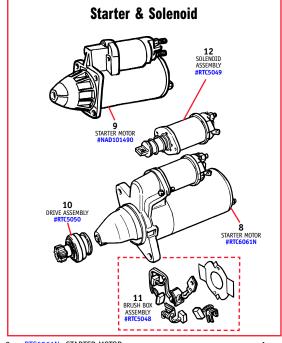
Battery Mat

Used and recommended by the U.S. Air Force, the Battery Mat traps and neutralizes battery acid, protecting your battery box and surrounding hoses, wires, metal, etc. from corrosion. Get one for every battery you own and protect your lawn tractor, snowmobile, boat, etc. from corrosion, too!

Battery Mat (9108)



Qty. Rgd. Part No. Description



8	RTC6061N	STARTER MOTOR	1
9	NAD101400	Up to (e) 36D19508A, 40D03276A STARTER MOTOR	1
,	NAD101430	From (e) 36D19509A, 40D03277A on	1
10	RTC5050	DRIVE ASSEMBLY, starter motor	1
	DTCFO	Up to (e) 36D19508A, 40D03276A	
11	RTC5048	BRUSH BOX ASSEMBLY, starter motor Up to (e) 36D19508A, 40D03276A	1
12	RTC5049	SOLENOID ASSEMBLY, starter motor	1
		Up to (e) 36D19508A, 40D03276A	

*NLA = No Longer Available

TECH TIP: Maintenance & Tune-Up Kits



Our maintenance and tune-up kits include everything you need to complete recommended tuneups and maintenance—including the distributor cap, ignition wires, oil filter, spark plugs and more! Buy everything you need in one money-saving kit!

9202	MAINTENANCE KIT 30,000 MILE
9204	MAINTENANCE KIT 60,000 MILE
9199E	TUNE UP KIT BASIC STANDARD
9200G	TUNE UP KIT COMPLETE PREMIUM
9200	TUNE UP KIT COMPLETE STANDARD
9199G	TUNE UP KIT LUCAS\BOSCH PLATINUM
9199GC	TUNE UP KIT LUCAS\CHAMPION PLUG